


The Morse Magazine



Very Early French Needle Telegraph

The International Journal of Morse Telegraphy



EDITORIAL AND SUBSCRIPTION OFFICES:

Morsum Magnificat, The Poplars, Wistanswick, Market Drayton, Shropshire TF9 2BA, England. Phone: +44 (0) 1630 638306 FAX: +44 (0) 1630 638051

MORSUM MAGNIFICAT was first published as a quarterly magazine in Holland, in 1983, by the late Rinus Hellemons PAOBFN. It has been produced four, then six times a year in Britain since 1986, and up to January 1999 was published and edited by Tony Smith, G4FAI and Geoff Arnold, G3GSR. It aims to provide international coverage of all aspects of Morse telegraphy, past present and future. MORSUM MAGNIFICAT is for all Morse enthusiasts, amateur or professional, active or retired. It brings together material which would otherwise be lost to posterity, providing an invaluable source of interest, reference and record relating to the traditions and practice of Morse.

EDITOR: Zyg Nilski, G3OKD

e-mail: editor@MorseMag.com

MM home page - www.MorseMag.com

© The Nilski Partnership MMI

Printed by Hertfordshire Display plc, Ware, Herts

All drawings, photographs and articles are copyright and no part of this publication may be reproduced, stored in a retrieval system or transmitted in any form or by any means without express permission of the publishers, The Nilski Partnership. Copyright may also be the property of contributors.

ANNUAL SUBSCRIPTIONS (six issues):

UK £15.00

Europe £17.00 Rest of the World £20.00 (US \$35 approx)
All overseas copies are despatched by Airmail

* Prices in US dollars may vary slightly with currency exchange rates and commission charges





Make all cheques payable to 'Morsum Magnificat'

"When does my subscription expire ...?"

This is printed on the top line of the address label.

Also, we shall jog your memory with a renewal reminder included with that final issue.

MM Back Issues

Issues Nos. 34,35 and 38-73 available from the Editorial offices (see top of page). Price including postage £2.75 each to UK; £2.95 to Europe; £3.25 (US \$5) Rest of the World by airmail. Deduct 20% if ordering 3 or more.

FRONT COVER

Very early French needle telegraph by Foy & Bréguet. The needle could adopt one of eight positions simulating the signal arm of the (optical) Chappe system. Two consecutive signals represented a figure between 1 and 64.

Consecutive figures referred to a word, an expression etc.

Photo/Collection: Fons Vanden Berghen

Comment

I was phoned by an MM reader, Terry Thomas last year. He had just gained his M5 amateur licence (5wpm Morse) and wanted to increase his speed to 12 wpm for a full licence. He was worried that he wouldn't get the practice needed because, with the controversy surrounding the Code—No Code debate, other stations wouldn't work him at 5 wpm.

Well - last week he phoned again to say how wrong he was. Other operators would always work at his speed. Terry, who is 69, has now passed the 12wpm test and applied for a full licence. Congratulations Terry! The spirit of telegraphy lives on.

Because MM is published every two months, news items arrive here which would be out of date before the next issue. A system is now in place to e-mail MM readers with this news.

Unfortunately some of the e-mail addresses on file are obsolete and messages are being returned. If you have not received 'Late News' e-mails from MM over the past two months and would like to receive these news items, please send an e-mail to zyg@morsemag.com and your address will be added to the list.

Apologies to readers who do not have email but it is uneconomic to send this information by post.

Zyg Nilski G3OKD

MM75 – May/June 2001

Contents

- 2 News
- 8 Launch of the Marconi Online Museum
- 11 A Short History of Öller and Ericsson Keys
- 12 The Bulldog Iambic Paddle and Comments on the Falling Morse Standard
- 17 The Coming of the Telegraph to Arkansas
- 20 Antarctic Memories
- 22 Why 30 to End Newspaper Stories
- 24 Showcase
- 26 Morse in the Australian Antarctic Part 5 – Radio Activities Continue on the Ice
- 33 The Talking Machine and the Railways
- 36 Joseph Junker and his Keys
- 38 Showcase Info Please!
- 40 MM Bookshelf
- 43 Your Letters
- 47 Readers Ads

Adverts

- 7 Radio Bygones
- 7 MEGS
- 10 G-QRP Club
- 23 FISTS CW Club
- 42 The QRP Component Co.
- 46 The Radio Officers Association



The Once & Future Web: Worlds Woven by the Telegraph and Internet

On 24 May 2001, the National Library of Medicine, Bethesda, Maryland, USA will be launching an exhibition and extensive website, bringing together the similarities of the information revolutions that resulted from the electric telegraph and today's internet. This theme is encapsulated in the exhibition's title, *The Once and Future Web*.

Over 150 years ago, a new world was born when an electric telegraph transmitted the message, "What hath God wrought," through a copper wire strung between Baltimore and Washington DC. Soon, governments and private companies had strung telegraph cables across countries and the world to meet the insatiable demand for high-speed, long-distance transfer of information.

By comparing and contrasting the history of the telegraph and the Internet, *The Once & Future Web* explores how a previous generation's enthusiasm for a new communication technology holds important messages for people living and working in the age of the information superhighway. As Tom Standage states in his book *The Victorian Internet*, "The

hype, scepticism, and bewilderment associated with the Internet—concerns about new forms of crime, adjustments in social mores, and redefinition of business practices—mirror the hopes, fears, and misunderstandings inspired by the telegraph. . . . They are the direct consequences of human nature, rather than technology."

The Once & Future Web includes eleven touch screen interactives that deliver text, images, music, videos, and a searchable exhibition library for subjects ranging from Samuel FB Morse's original invention to the role the Internet plays today in delivering medical information to the public. In addition, the exhibition includes four interactive stations: visitors can send a Morse coded message; learn about digitizing and manipulating images; participate in a virtual conversation with one of the leaders of the Internet community; and see a demonstration of virtual anatomy.

The exhibition is grouped in four thematic areas: creating the technology, who uses the technology and how they use it, how new technologies change our perceptions about ourselves, and the medical applications of these communication technologies. Artefacts and reproductions include original publications featuring stories and images about the technologies, key documents from the development of the telegraph

and the Internet, hardware, original messages, etc.

Through the use of static displays and multimedia interactive devices, visitors will walk away from *The Once & Future Web* with a better understanding of the communications revolution launched by the Internet. And audiences will have the opportunity to see how new communication networks enable people to transform their health, their lives, and their world.


The web site address will be www.nlm.nih.gov/onceandfutureweb (Information: Beth Wood, Exhibition Coordinator)

"Wireless Bridges the Atlantic" Commemorative Coin

To commemorate Marconi's historic achievement of transatlantic wireless transmission - an achievement that was to revolutionise global communication and bring tremendous benefits to mankind, the British Royal Mint has produced a special £2 coin.

There are gold, silver and base metal £2 versions available, which can be purchased from the online shop of the Royal Mint web site at www.royalmint.com or by phoning the order line on +44 (0)1443 623456.

A gold version is for sale at £295.00, silver at £28.50 and base metal for £6.95. Taking radio waves as its theme, the design by Robert Evans symbolises Marconi's impact on twentieth-century communication. Radio waves decorate MM75 – May/June 2001



both the centre and outer border while a spark of electricity linking the zeros of the date represents the generation of the signal. The commemorative design is completed with an edge inscription, "WIRELESS BRIDGES THE ATLANTIC... MARCONI 1901"

Industry Canada Confirms 5wpm

Radio Amateurs of Canada met with Industry Canada officials at the semiannual spring meeting of the Canadian Amateur Radio Advisory Board (CARAB) in Cornwall, Ontario on April 26th. At the meeting Industry Canada confirmed that a Canada Gazette notice will soon be released with regard to reducing the 12 wpm code requirement to 5 wpm for full HF operating privileges.

Industry Canada has found and corrected errors in the new automatic exam generator. There still may be some minor problems to be corrected in the next version.

(Guy Charron, VA3FZA - RAC Bulletin)

and cheap method of confirming amateur radio contacts.

(Information Raul M. Diaz, LU6EF, GACW Coordinator and QSL Manager Web Site http://www.cysnet.com.ar/gacw/

GACW Introduce eQSLs and Awards

GACW, The CW Group of Argentina will now accept eQSL cards to achieve the awards that it currently offers. eQSL cards will also be accepted for any special certificates of merit issued to relevant individuals and/or organizations.

The GACW coordinators have introduced this system for the benefit of more than 500 members in Argentina and some in other countries and wish to encourage the use of this very safe, quick

NVCF An Interesting Find

The National Vintage Communication Fair took place at the National Exhibition Centre, Birmingham, England on 29th April, 2001. Unusually, one stall included a number of rare 19th century Morse needle telegraphs for sale, used on the British railway sytems. The stallholder was a collector of railway memorabilia and had been forced to purchase these items as part of a job-lot in order to acquire the railway items he wanted.



MM75 - May/June 2001

Help Wanted SCARD Europe

The Civil War Signal Corps Association Re-enactors Division (SCARD), Michigan State representative, Dave Harbin has made a reproduction set of Daniell battery jars for Civil War re-enactment activities throughout the US Mid-west. They appear to be similar to the drawings in George Prescott's 1866 "History, Theory & Practice of the Electric Telegraph"


Gerd Buchsteiner, currently working in Washington DC will be returning to Europe in July and is keen to recruit a SCARD group for re-enactments in Europe. Anyone interested in this fascinating aspect of Morse telegraphy please make contact c/o MM.

(Walt Mathers, Signal Corps Association Re-enactors Division (SCARD))

Web Site on Franklin L. Pope

John Casales has put together a simple web site about Franklin Pope. He was a prominent American telegraph engineer during the 19th century who, among many other things, surveyed the route for the Vancouver-Yukon stretch of the Russian American telegraph, part of a plan by Western Union to connect the USA with Europe with an overland telegraph. The plan was eventually abandoned because of the success of the transatlantic submarine cable.

Some of the images might be of particular interest. John Casales had the opportunity to examine and photograph Mr.Pope's diary and sketch book that he had with him during the Russian-American Telegraph Expedition of 1865-66. All the sketches were done by him on



Reproduction Civil War Daniell Cells and, inset, the diagram from George C. Prescott's book.

MM75 – May/June 2001

small cards, about the size of 4x6 index cards and are excellent examples of his artistic abilities. Unfortunately, most of them are faded and stained now, a few of the better ones were photographed and have put on the web site after receiving permission from Mr.Pope's descendants.

The web site address is: http://members.aol.com/w2ni/telegraph/pope/index.htm

(Information: John Casales, W2NI) (Franklin L. Pope's book "Modern Practice of the Electric Telegraph, published in 1871 is also available online

Pigeons at War 'The Flying Telegraph' Exhibition

Not strictly Morse - but The Museum of Submarine Telegraphy in Porthcurno, Cornwall is mounting an exhibition entitled 'Pigeons at War – The Flying Telegraph' until 26th October, 2001.

As a message carrier, the homing pigeon has played an important role for many thousands of years. From the ancient Egyptians to the Second World War, pigeons were used to communicate vital messages.

Over the centuries, pigeon post became a widely used and well-organised system of communication, but with the coming of the electric telegraph and wireless in the 19th and early 20th centuries, the civilian pigeon post began to disappear. It did however, remain a vital means of communication in times of war.

Before the outbreak of WWI,

Germany had established a network of secret pigeon lofts throughout England, which were used to carry secret messages between the two countries. By 1916 Britain had converted old pre-war omnibuses into mobile pigeon lofts for use in France.

During WWII 200,000 pigeons were supplied by private breeders to the National Pigeon Service in Britain, and another 50,000 were bred by the United States Army. Birds were used by the Royal Air Force as standard equipment on all bomber and reconnaissance aircraft and on many occasions were instrumental in the rescue of aircrew.

Because a pigeon flies silently through the air and creates no wave to reveal its presence, they were also used by the army and intelligence services and 16,554 pigeons were parachuted onto the continent of which, 1842 returned.

The Dickin Medal, the animal version of the Victoria Cross, was awarded to 32 birds.

The exhibition includes unique photographs, pigeon parachutes, scale models and secret messages. For more information contact the Porthcurno Museum of Submarine Telegraphy, Eastern House, Porthcurno, Penzance, TR19 6JX, UK or phone +44 (0)1736 810966. The web site is www.porthcurno.org.uk



Commemorated everywhere - this brown sugar sachet was served with coffee to the Editor in a pub in Co. Durham, England.

MM75 - May/June 2001

KPH on 500kc

Ex-RCA coast station KPH will attempt to contact the Liberty ship SS Jeremiah O'Brien/KXCH on Sunday, 20 May 2001. The O'Brien will be cruising in San Francisco Bay at the time.

A qualified commercial operator (Rod Deakin of Globe Wireless) will be aboard to activate the vintage Radiomarine console on the ship.

Primary activity will take place on MF. As is standard procedure in the maritime service the initial contact will take place on 500kc, then shift to 426kc (KPH) and 425kc (KXCH). KPH will be using about 3kW on these frequencies, KXCH about 200W. Since this operation will take place in daylight the range of the signals is likely to be limited. However KPH may also use 6477.5kc, which should be heard over a greater distance.

The 6Mc calling and working frequencies of the O'Brien have yet to be determined.

Commemorative messages and possibly a traffic list will be broadcast by KPH so there will be opportunities to copy the station at times other than the contact with KXCH.

The exact times of operation have not yet been decided but KPH will probably be on the air beginning at about 1030PDT (1730GMT) and possibly continuing through about 1500PDT (2200GMT).

If you'd like to hear KPH, the "wireless giant of the Pacific", on the air once again please tune in. Please also see the Web site of the Maritime Radio Historical Society at http://www.radiomarine.org for further information about KPH.

(Dick Dillman, Maritime Radio Historical Society, San Francisco)



the vintage wireless magazine

Annual subscription (6 issues): UK - £18.50; Europe - £19.50; Rest of the World £23.75.

Or send £3.25 for a sample copy For further details, contact

> Wimborne Publishing Limited Radio Bygones, Allen House East Borough, Wimborne Dorset BH21 1PF, England

Phone: +44 (0) 1202 881749 Fax: +44 (0) 01202 841692 E-mail: radiobygones@wimborne.co.uk

www.radiobygones.com

VISA



SCOTLAND

MEGS was formed in 1991 to encourage the use of Morse, especially by newcomers. Regular skeds are held using our callsign 'GMORSE' each Monday and Thursday from 7 until 9 p.m. (local time) around 3.530MHz. Among other services, we offer Morse practice tapes free of charge, other than postage. This offer is now also available to MM readers. Membership is open worldwide, the 'Scotland' in our title simply

£1.00. Details from Secretary: G.M. Allan GM4HYF, 22 Tynwald Avenue, Rutherglen, Glasgow G73 4RN, Scotland.

shows place of origin. Lifetime membership


MM75 - May/June 2001

Launch of the Online Marconi Museum www.marconicalling.com

On 3rd May 2001 British e-Minister Patricia Hewitt visited Grey Coat Hospital Secondary School in London to launch the interactive online Marconi Museum sponsored by Marconi plc, now a global communications and IT company. The website launch coincides with the 100-year anniversary of the world's first transatlantic wireless transmission by Guglielmo Marconi, and captures the

extraordinary achievements and the innovative tradition of Marconi, the pioneer of wireless communication

http://www.marconicalling.com/ is a comprehensive site featuring 10,000 web pages containing an historic collection of 500 pieces of ephemera, 426 photographs, 33 sound clips and 10 film clips. The Marconi Online Museum caters for the interests of all ages including



No.50 - The Haven Hotel key with mahogany base and lacquered brass fittings - 16cm (6 3/8in.) long. 8 + MM75 - May/June 2001

students, historians, researchers and wireless enthusiasts, and particularly schoolchildren.


Itembraces the very latest internet technology and boasts a wealth of fascinating archive material.

The Museum spans Marconi's achievements from 1901 to the present day and has an easy to use timeline enabling users to navigate through the site visiting key events which define the history of communication.

There are special visual and informative areas on Titanic and Dr Crippen, the first criminal apprehended with the aid of wireless telegraphy. Within the area dedicated to Titanic there are the


messages transmitted between the liner and Olympic, cataloguing the ice warnings and deterioration of weather conditions on the Titanic's route. Also the messages survivors sent to loved ones once aboard the Carpathia and a film clip of Marconi preparing to meet survivors.

The site also includes interesting and historic wireless telegraph instruments. Of historic significance is the Morse key used by Marconi during his experiments at the Haven Hotel, Poole leading to the development of his specification for tuning which resulted in the 'Four Sevens', 7777 Patent of April 1900. It was made by the Marconi's



The 'Grasshopper' key. It has a tapered ebonite handgrip, ebonite back-arm and mahogany base - 33cm (13in.) wide, 12.7cm (5in.) deep, 21.6cm (8.5in.) high.

MM75 - May/June 2001



The Morse inker or automatic recorder device - 33.5cm (13.25in.) wide, 28cm (11in.) deep, 21.5cm (8.5in.) high.

Wireless Telegraph Co. Ltd in 1900.

Of special interest is the "Grasshopper" Morse key, so-called because of its shape. The key also acted as a 'send/receive' switch. The terminal at the rear of the ebonite rod was connected to the aerial by a flexible wire, and the screened terminal beneath it was connected to the receiver by a lead-covered wire. A spring kept the terminals' contacts together until the operator pulled the handle for transmitting, thereby disconnecting aerial and receiver to

prevent damage to the receiver by highpowered transmitters. The key is from the Marconi archives and was made by the Wireless Telegraph & Signal Company Limited in 1899.

Also from the Marconi archives is a Morse inker made by Marconi's Wireless Telegraph Co. Ltd., circa 1900. For use with an early wireless receiver, the mahogany base contains a drawer for a spool of paper tape. On the base is a clockwork motor, the key of which can be seen.



G-QRP Club

The G-QRP Club promotes and encourages low-power operating on the amateur bands with activity periods, awards and trophies. Facilities include a quarterly magazine, Morse training tapes, kits, traders' discounts and a QSL bureau. Novices and SWLs welcome.

Enquiries to Rev. George Dobbs G3RJV, St Aidan's Vicarage, 498 Manchester Road, Rochdale, Lancs OL11 3HE. Send a large s.a.e. or two IRCs

A Short History of Öller and Ericsson Keys

by Gunnar Eriksson, SM4GL

an Moller, K6FM, a good friend of mine for 60 years, wrote an article about Swedish keys in MM67. Can I offer some additional information that may be of interest to MM readers.

Anton Henric Öller conducted many experiments with his keys to improve the design, and together with a watchmaker N. P. Lundström, registered patent number 54 on 17th November, 1857 for the key which, with small changes, became a kind of standard for many years.

A month later he opened his first workshop, starting with two employees. Around 1870, Lars Magnus Ericsson (LME) joined the company, but in 1872 applied to the government for a scholarship to study abroad and went to Germany to study and improve his knowledge in telegraph communication. There he worked for Siemens-Halske in Berlin.

Ericsson returned to Öller in Stockholm in 1875 but in 1876 left again and opened his own factory manufacturing the same type of equipment as Öller.

Another two of Öller's employees, A. J. Lindholm and J. L. Wikström, noticed that orders from the Swedish Telegraph Administration dropped due to competition from LME and in 1878 also left Öller to open their own workshop, manufacturing the same type of equipment, especially the keys.

MM75 - May/June 2001



Anton Henric Öller

Thus there were three manufacturers of keys with almost the same design and dimensions but Öller held his patent for 6 years.

On the longer models the 3 metal blocks at the far end of the base were used to attach either a big battery (SB) for the longer telegraph lines. On the shorter model a smaller battery was connected.

For several periods in his life, Öller was employed by the Swedish Telegraph Authority.

Due to financial problems, Öller discontinued manufacturing in 1886 but continued to repair telegraph equipment. He passed away in 1889 at the age of 73. Lindholm & Wikström bought the stock and orders from Öller's estate and continued manufacturing until 1905 when they seperated.

11

OLIN MACKAY wrote "I thought you might be interested in this example of the "bulldog" paddle. I imported a couple for homebrew projects. As you can see, it is a cunning re-use of an office clip."

What Colin sent me was the Bulldog model BD1-HD, which sells for \$12.95 (US). You can see what you get, front view, in Fig. 1. A NZ two dollar coin is shown for size comparison. It's just a simple paddle "head", which you mount yourself. Fig. 2 shows a side view.

You can also purchase a ready-togo version mounted on a wooden baseboard for \$24.95. This has three suction cups on the bottom to stick it to any convenient smooth surface.

It's small. The unit measures about 32 mm front-to-back, 20 mm between the faces of the metal finger pads. Three wires come out, to be connected to a key jack in the standard manner - the convention is tip, dit; ring, dah; ground, common. Those of you who are webcapable can see further pictures and ordering information on K9LU's website http://www.amateurradioproducts.com/h_BD1_p1.html

Wandering around this website, I found several reviews: All were enthusiastic. Here's a sample: "I was introduced to your little Bulldog Paddle at our QRP Field Day operation by a ham buddy. What a really slick item! Although I had my computer with keyboard CW, a K8FF paddle and an MFJ/Bencher keyer,

The Bulldog lambic Paddle and Comments on the Falling Morse Standard

by Dr Gary Bold ZL1AN

I used the Bulldog for about 90% of my QSO's on 20M QRP (NorCal 20).

It was just plain fun. Congratulations on a fine product! 73 de George W0AV`

This seemed encouraging, but I'm fairly suspicious of strange paddles, which are usually sloppy and somewhat eccentric in operation. Not wanting to drill mounting holes in Colin's unit, I simply clamped it to the front of my operating table with a G-cramp, wired it to a plug, and fed it to the CMOS Superkeyer II. Surprise! It wasn't sloppy at all, and indeed fingered much better than some of the strange homebrew units I have encountered in various shacks.

I like very rigid arms, a slop-free action, and a fine gap. The instruction sheet tells you how to change the gap by bending the contact wires, and this is easy to do - no tools are necessary. I set the gaps as fine as I dared, and ran my




Figure 1 (Above). Bulldog model BD1-HD paddle, front view. Figure 2 (Below). Bulldog model BD1-HD paddle, side view.



MM75 - May/June 2001

13

standard paddle accuracy test.

This involves reeling off a sequence of "quick brown foxes" at increasing speeds until errors start to occur. I found that I could comfortably send with the bulldog at 35 wpm, which is the maximum speed my keyer is normally set for. (Above this I go to keyboard software.) I was impressed.

The action is not as clean or positive as my Brown Brothers model, but it's surprisingly good, and I can see why the reviewers enthused about it, particularly for portable operation. There are no adjustments to vibrate loose in transit, no bearings, no hinges, virtually nothing to go wrong at all. The idea is very clever!

The complete paddle and base is cheaper by about a factor of 5 than the lowest priced models from well-known commercial manufacturers. Maybe it's worth thinking about.

A Brilliant Wheeze

Many of us great thinkers get our most revolutionary ideas when asleep, or nearly so. (Walter Candler, the great code teacher, relates in an introductory lesson how he discovered early in his career that he read code best when drowsy, with his subconscious mind unhindered by restrictive analytic processing). This morning I awoke to find that my subconscious mind had designed a brilliant kiwi version of the bulldog paddle while I was asleep and left it highlighted in my brain. This afternoon it took 15 minutes to construct, using one used bulldog clip (of a different design), and materials from my meticulously stocked basement junkbox (my whole basement

has turned into a junkbox).

I clamped a bulldog clip around the back of a small block of wood nailed to a baseboard, and pulled the handles around to the front. I stuck a drawing pin into the block inside each handle, and soldered wires to each. These are the dit and dah contacts. Two nails outside the handles serve as stops. A rubber band looped around the handles passes around two more nails, then behind the block to provide outward tension. The handles are already electrically connected, and form the common or ground terminal. To test it, I simply clipped the 3 wires to the Brown Brothers paddle and gcramped the base to the front of the operating table. While I was fingering experimental quick brown foxes, Tony ZL2VG started making exploratory peeps in the passband of the IC701, then called CQ. We held a short rag-chew, and I found that I could use this paddle also perfectly satisfactorily.

This has to be the simplest and most successful zero-cost homebrew paddle I've yet constructed (others have used clothes-pegs, hacksaw-blades, aluminium strips, micro-switches, reed relays). It was so simple I immediately made another, using a *smaller* bulldog clip. You can see this in figure 3, again with a two dollar coin for size comparison. It works just as well, and I've now used it for several DX contacts. Why did I not think of this before? My hat is off to K9LU, who realized that a simple bulldog clip incorporates all the elements of a simple paddle, and now offers this kitset.

My local version is sloppier, its wire handles are not as classy as the round metal finger-pads on K9LU's product, and rubber bands make somewhat crude springs. But it works, and again I can use it at 35 wpm. If you can follow the constructional description, put one together and check it out.

If such simple devices work OK, why do dedicated Morse-people pay hundreds of dollars for expensive paddles? The answer is that while the op at the other end can't tell whether I'm using this zero-cost contraption or my beautiful Brown-Brothers paddle, I certainly can.

A crude paddle like this sends Morse just the same, but I have to work harder at it. Several people have told me how surprised they were when they fingered a high-quality paddle for the first time and felt its "smoothness" and a sensed a feeling of "rightness". But just as a musician only becomes aware of the difference between a fine instrument and a mediocre one after some experience, it takes many QSOs before most of us really appreciate the aesthetic pleasure a fine paddle gives.

My good mate Jess, W8MCP, now alas a silent key, spent time as a seagoing commercial op. He said to me once that the bottom line is this: "The mark of a good operator is the ability to send good Morse on whatever key you find yourself in front of". A nice key is a bonus.

The Falling Morse Standard

You'll probably know that several countries have introduced new Ham HF licences with lower Morse qualifying speeds, and the USA has now dropped its maximum testing speed to 5 wpm. The New Zealand Radio Spectrum Management Group has placed a revision of our own radio regulations before parliament. When this is passed, the Morse speed for full HF access in ZL will also drop to 5 wpm. Grade names will also change. Several people have asked me to comment on this. I now do so.

Firstly, this proposal is *not* a unilateral, heavy-handed action by the MED (Ministry of Economic Development). The NZART was fully




Figure 3. Gary's 'local' version of the bulldog paddle.

aware of all details given in the letter, and in fact recommended them.

Secondly, I predict that a small increase in the number of HF operators will result, but entry-level recruitment will not be affected at all. This has been the case in the USA, where in May this year 2.3% of all operators used the relaxed licensing standard to upgrade to a higher class, but the *total* number of Hams fell by 0.1%. This is a sobering, given the much higher profile of amateur radio in the USA.

This global and dramatic fall in Morse-testing standard has been relatively sudden. But it's not a result of "enlightened" policies, it's caused by simple fear of extinction. I have a theorem about the actions of threatened societies. This states that: "when an organisation perceives that its membership has reached some critical low level, it reacts by lowering its entry standards."


There is also a corollary to this theorem which states: "This has no effect on reversing the membership trend".

I have seen this reaction and its null result in the activities of universities, service clubs, and religious organisations. Now it is happening in Hamdom. Numbers are declining, and the head honchos are running scared. But the golden age of Hamming has passed, and we will not attract new members simply by making it easier to get in.

I will be fascinated to see the results of the new regulations, and I'd love to be proved wrong. But I'm not holding my breath. Neither am I despairing. Morse lives! Build a bulldog paddle and join us in the long grass at the bottom of the bands!

(Adapted and edited for MM from Gary Bold's *The Morseman* column in *Break-In*, journal of NZART, August/ September, 2000.)

MM



The station of Nell Corry, G2YL, Tadworth, Surrey. She was the second female (YL) radio amateur in Britain. All the equipoment was home built. This photo was taken in 1934.

HE MOST RAPID MEANS of communication, previous to the year 1860, between Little Rock and the outside world was by stage coaches and stern wheel steamboats plying between Little Rock and Memphis, the former having the advantage in making a little faster time between these points. This stage line was operated by the firm of Hanger, Rapley & Gaines, and was equipped with large six-horse coaches which arrived and departed daily on a 24-hour schedule, which schedule, however, depended on the condition of the roads, rivers, and bayous. The stagecoaches carried the United States mail and also as many passengers as could

be accommodated, that is, nine on the three seats inside and two with the driver outside.

But in 1859
H. A. Montgomery
of Memphis came to
Little Rock
and proceeded to
organize the
Arkansas Telegraph

Company for the purpose of building a telegraph line between Little Rock and Memphis, with Chas. P. Bertrand president, and James A. Henry secretary, both of Little Rock, and H. A. Montgomery superintendent. Some stock in this company was placed locally, but Mr. Montgomery retained a majority.

The Coming of the Telegraph to Arkansas

by Edward C. Newton

(from The Arkansas Gazette, Little Rock, November 20, 1919)

The railroad between Little Rock and Memphis was projected, but not constructed, and the Arkansas Telegraph Company had to find a way for its lines through the primeval forests

This article was kindly provided by Greg

Newton. It was written by his great-

grandfather Edward C. Newton who was born

May 4, 1844, probably at New

Madrid, Missouri. He died at Little Rock,

Arkansas January 11, 1923. His brothers were

also telegraphers, Jeremiah L. Newton (1846

- 1917) pounding the brass at Houston and

San Antonio, Texas, and Charles Newton

(1853 - 1901) at Frankfort, Kentucky.

and swamps, which, in many instances, offered many obstacles not easily overcome. But the promoter was a forceful man of in defatigable energy, and as soon as it was possible to get the wire and material distributed

by wagons along the route through the wilderness he proceeded with the work in the then primitive way of building telegraph lines. Brackets, designed to carry square glass insulators, were nailed to trees, and where there were no trees available, post-oak and cypress poles were used. The wire was of plain iron

MM75 – May/June 2001

(not galvanized as now) of No. 9 gauge, and was placed in an open slot on receptacles in the top of the square glass insulator, which arrangement allowed it to slide back and forth through the insulator to prevent breakage of the wire by the swaying of the trees in high

winds and storms.

The most difficult part of the route was through the forty miles of low country between the St. Francis River and Memphis. In some places the region was at that time almost impenetrable, and it was, besides, the habitat of every wild

	n wire, $7\frac{3}{4}$						
	at 80 cts.,						
30 insula	tors, at 20 c	cts., .				4	6.00
Setting p	osts per mil	le, .					. 5.00
Putting u	p the wire	per mile,					2.00
Tota	l cost per n	nile, .					\$ 61.80
This is a	bout the co	ost of co	nstruct	ion of	a n	najon	ity of or
lines; but if	constructed	as they	should	be, th	ey w	ould	cost \$ 15
per mile.							
The cost	of posts va	aries acc	ording	to the	loca	lity.	In son
places they	*						
	give the pr						*
general use:							
	— protected),	with iron					
Glass (un			spike,				13 ets.
Glass, wit	protected),	hield and	ı spike, I brack	ets,			13 ets. 25 ets.
Glass (un Glass, wit White flin	protected), h wooden s t, with woo	hield and den pin,	spike, I brack	ets,			13 ets. 25 ets. 18 ets.
Glass (un Glass, wit White flin Bone-rubb	protected), h wooden s	hield and den pin, ock, .	spike, l brack	ets,			13 ets. 25 ets. 18 ets. 20 ets.
Glass (un Glass, wit White flin Bone-rubb	protected), h wooden s it, with woo per, with bloor, with ire	hield and den pin, ock, .	spike, l bracke	ets,			13 ets. 25 ets. 18 ets. 20 ets.
Glass (un Glass, wit White flin Bone-rubb Bone-rubb	protected), h wooden s it, with woo per, with blo per, with ire Cost of	hield and oden pin, ock, . on coveri Instrume	spike, l bracke	ets,			13 ets. 25 ets. 18 ets. 20 ets. 62 ets.
Glass (un Glass, wit White flin Bone-rubb Bone-rubb	protected), h wooden s it, with woo per, with bloor, with ire	hield and oden pin, ock, . on coveri Instrume	spike, l bracke	ets,	, &c.		13 ets. 25 ets. 18 ets. 20 ets. 62 ets.
Glass (un Glass, wit White flin Bone-rubb Bone-rubb Morse reg	protected), h wooden s it, with woo eer, with bloer, with ire Cost of rister, ay magnet,	hield and oden pin, ock, . on coveri	n spike, l bracke	ets,	, &;e.		13 ets. 25 ets. 18 ets. 20 ets. 62 ets. \$ 30.00
Glass (un Glass, wit White flin Bone-rubb Bone-rubb Morse reg Morse relative,	protected), h wooden s it, with woo oer, with blooer, with ire Cost of	hield and oden pin, ock, . on coveri Instrume	n spike, l bracke	ets,	, &c.		13 ets. 25 ets. 18 ets. 20 ets. 62 ets. \$ 30.00 15.00

Typical cost per mile of telegraph components in 1866 (From 'History Theory and Practice of the Electric Telegraph by George B. Prescott,, published by Ticknor & Fields, Boston 1866.

animal and reptile indigenous to Arkansas. Ihave heard Mr. Montgomery tell of his adventures in building the telegraph line in this region, which were both thrilling and laughable.

The wire, however, was finally erected and completed in the year 1860 with offices at Little Rock, Brownsville, Des Arc, Clarendon, Madison and Memphis. The office at Little Rock was located on the second floor of an old brick building on the northeast corner of East Markham and Scott streets, which had formerly been the residence of W. E. Woodruff, founder of the Gazette.

It was now demonstrated that a steamboat could announce its departure on the very day of its leaving Memphis, and orders for merchandise could be placed by telegraph for shipment by that boat and also a telegram might be sent to New York and an answer received the same day. Furthermore, a telegraph news report, of perhaps 200 words, was appearing in the Gazette, which was considered both remarkable and very enterprising on the part of the paper.

The building of this telegraph line was not only an event in the history of Arkansas, but greatly appreciated by the people, especially just at the inception of the Civil War.

The second telegraph line was built between Little Rock and Pine Bluff in 1861 by the Pine Bluff Telegraph Co., which was organized at Pine Bluff by Snow & Ketchum, and which also had its office at Little Rock in the old Woodruff Building. David O. Dodd, the young Confederate martyr, who had

learned the rudiments of telegraphy, was the operator on that line in 1862 for a brief period. His knowledge of the telegraph alphabet proved his undoing, for he used it as a code in an attempt to conceal the information about the Federal forces he had obtained on a later visit to Little Rock, resulting in his capture and execution as a spy in 1864. This unfortunate boy, modest and unassuming in his manner and appearance, showed the qualities of a hero at his trial when, on an offer of clemency, he refused, even to the last minute on the scaffold, to disclose the name of the person who furnished the important military information found in his possession.

When the Confederate troops evacuated Little Rock in September 1863, the Arkansas Telegraph Company, with which I was then associated, retreated also, saving as much wire and material as possible for the purpose of extending its line from Arkdelphia via Camden to Shreveport. The United States Military Telegraph controlled the wires running out of Little Rock during the occupation of the city by the Federal forces, which wires were returned to the companies six months after the close of the Civil War.

H. A. Montgomery, the pioneer of the telegraph in Arkansas, disposed of his telegraph interests to a larger company soon after the war. He became a prominent and wealthy citizen of Memphis. The celebrated Montgomery Park was named after him. He died in that city and a life-like marble statue of heroic size was erected to his memory at his tomb, in Elmwood cemetery. MM

EADERS MAY RECALL an item in MM66, page 14 "A Ham on the Ice" wherein I mentioned the exchange of midwinter hand-made presents among Scott Base staff, where I was postmaster. The following explanation of the gift I received may be of interest to some Morse operators.


The 8" x 8" x 4.5" box (Photo 1) made by John Williams, laboratory technician, houses a mechanism and circuit that spells out at 12 wpm the phrase "Courage Sacrifice Devotion". This is the inscription on the reverse side of the American Antarctic Service medal that was awarded to all personnel who wintered over.

Antarctic Memories


by Neville Copeland ZL2AKV

With no knowledge of the Morse code, John had painstakingly drilled through a 5" diameter aluminium disc a series of 1/32" holes at 2" radius (Photo 2). Single holes to produce "dits" and a group of 3 holes filed into a slot to produce "dah's". The disc is mounted on the shaft of a small 3 rpm synchronous mo-

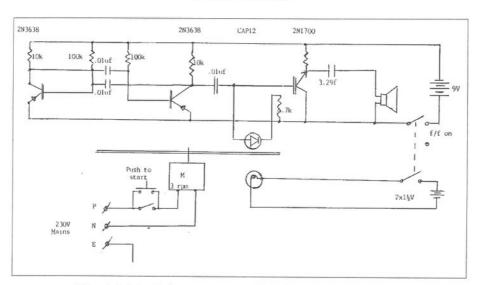
tor. A 2.4-volt lamp closely mounted above the Morse path shines through the combinations of holes and/or slots as the disc rotates. inter-The rupted light is picked up by a photoelectric cell, which in turn activates a multi-vibrator and 3-transistor circuit to provide an audible tone.



The wooden case and mounted medal



Internal view of the disc.



The original circuit diagram conveys an idea of the electronics involved.

A dwell in the periphery of the rotating disc activates an on/off switch once per revolution. If continuous running is desired there is a second switch provided to override the dwell action. A small speaker combined with an earphone jack is mounted on the top of the case. Provision is made for a hand key or auto keyer to be plugged in for practice sessions. Also mounted on the case is a small plaque (read Double sided PC board) upon which is inscribed in Gothic Script details of presentation, to whom, from and date etc.

On the inside of the box John had inscribed the following verse.

To he who sends greetings from the snow.

From those intrepid folks down below.

He's really quite a devil, Is the one called Neville, Our man who inhabits the PO.

'Tis midwinter the year of seventythree

That this box of goodies comes to thee,

So Neville our friend, When you're going 'round the bend', Plug in – push the button – let it key!

Why 30 To End Newspaper Stories

by Richard L. Thomas

A retired newspaperman friend of mine was asked by a working womanjournalist the history behind the use of "30" by newspaper people to indicate the end of a news story.

My friend, knowing I'd been a telegrapher, then asked me. I wrote the following "off the top of my head" in a hurry. Most of you already know this, and perhaps the rest don't care.

In any event, having done the chore, I figured I might as well pass it along to others. I don't think newspaper people use "30" to end stories anymore, not since computers came into the newsrooms. I got out of the news business

31 years ago, and at that time we were still using manual typewriters and writing "30."

Why '30' To End Newspaper Stories

In short, the figure 30 was part of the Phillips Code, and it was used first by AP telegraphers starting in the 1870s. It meant "end of story." Since AP was, of course, serving newspapers and the figure "30" was at the bottom of "wire" (telegraphed) stories, the newspaper reporters picked up on it and started putting "30" at the bottom of their local stories. It is strictly a telegrapher's tool, and in no way was invented or used

MM75 - May/June 2001

first by newspapermen.

To back up, a guy named Walter Phillips was an AP telegrapher who rose to an executive position. He "invented" the Phillips Code. The code was, in effect, literally hundreds of abbreviations that would speed the transmission of news stories by telegraph. Until about 1906, all telegraph messages were sent by a "straight" key, the key most people think of when a telegraph key is mentioned. It required an up-and-down motion to make dots and dashes. This was pretty slow, and an operator's arm would get very tired. Many operators developed "telegraphers' paralysis," known today as carpal tunnel syndrome.

So Phillips came up with, in effect, two codes-within-the-Morse-code, both numbers and abbreviations.

Example: 30, end of message; 25, busy on another wire; 73, best wishes; POTUS, president of the United States; SCOTUS, supreme court of the United States, msj, message. (Why "j" instead of "g" I don't know.)

By 1906 the "bug" was becoming a popular alternative to the straight key. This is a semiautomatic key in which the operator uses his thumb, and index and middle fingers, to push a lever with springs and weights on a horizontal pendulum, right for dots and left for dashes. It was more than twice as fast as a straight key and much less tiring on the arm. Some of the stories of the San Francisco earthquake of 1906 were sent with a "bug."

The Phillips code remained in use until the AP replaced telegraphers with teletype machines starting in the late 1920s. My friend, the late Aubrey Keel, an AP telegrapher working in Texas, said teletypes weren't installed there until around 1933.

The Phillips Code was used to a lesser extent by Western Union, railroad, and private-wire operators until telegraphy finally expired altogether in the 1960s.

I have a copy of the Phillips Code book, but I can't find it at the moment. Over the years, the code was updated and revised. I know a guy who owns a 1945 edition, published by Telegraph & Telephone Age. It has 96 pages.

My friend said it took about a year for an operator to really get the code down in his head. The sending operator would send POTUS and the receiving operator would have to type out President of the United States.

My friend said a good sending operator would send some Phillips abbreviations and then slow down a bit on the straight text to give the receiving operator time to catch up.

MM

FISTS CW Club - The International Morse Preservation Society



FISTS exists to promote amateur CW activity. It welcomes members with all levels of Morse proficiency, and especially newcomers to the key.

The club has awards, nets (including a beginners' net), dial-a-sked for beginners, straight key activities, QSL bureau, newsletter, and discounts from traders.


Further information can be obtained from Geo. Longden G3ZQS, 119 Cemetery Road, Darwen, Lancs BB3 2LZ. Send an s.a.e. or two IRCs.

Showcase

Readers are invited to contribute any additional informationand stories, no matter how minor, to the Editor, Morsum Magnificat. There have been thousands of designs of keys & telegraphy instuments.


Information will be lost unless it is compiled in one place and shared with other readers.

Photo/Collection: Dave Pennes, WA3LKN



Chester weightdriven embossing register. New York circa. 1855-71. Electrically intact and functional.


Photo/Collection: Jacob Henri, F6GTC




This is a solid straight key; the arm can be removed by releasing the screw in the middle, making it easier to clean the large contacts. The base is made of alunimium and bakelite, and the cover is pressed steel. The contacts are marked 'C' and 'T', and it is stamped in white: "T" with two crossed flags and the number 28. It is supposed that it a French army key but may be for aviation use.

MM75 – May/June 2001

24



Photo/Collection: Fons Vanden Berghen



MM75 – May/June 2001

Above: Siemens-Halske relay. The assembly is marked on the bottom "Geb. 9.4.31" "Geb." stands for 'gebaut' (built). The mechanism is solid brass and still working!

Left: Mirrorgalvanometer for use as a receiver on submarine cables. This one is by the Telegraph Works Silvertown (London)

HE YEARS 1960 onwards saw an expansion of scientific programmes at the stations for which additional support was required. More powerful transmitters, radio teleprinters and improved antenna systems were installed to handle additional radio schedules and increased communications traffic. For all this progress (with the exception of occasional personal calls made from Wilkes using the "SFERICS" schedules) radiotelephone links were still non-existent between our stations and Australia.

In 1961, Doug Twigg joined the Antarctic Division as Senior Radio Technical Officer and enthusiastically

embarked on a programme of m o d e r n i s i n g c o m m u n i c a t i o n s equipment and systems at the stations. At this time, Morse telegraphy was still giving good service but was allowed to decline on some of the busier circuits. ANARE was making greater use

of the faster Radio-Teletype system (RTT).

Operators needed to be good touch-typists and be competent in visually reading another code punched on tape, the Baudot 5 unit code. However, the presence of operators with Morse skills was still mandatory at all our stations.

Morse in the Australian Antarctic Part 5 - Radio Activities Continue on the Ice

by Allan Moore, VK1AL

Higher Power

Antarctic

Although Morse is phased out by

the Post Office in Australia, it

continues to hold its own in

communications. Despite the cold

war, there is friendly collaboration

with Russian expeditioners and

their air-crews - and the Q-code

is found to be extremely helpful.

Australian

A new generation of high-powered Australian transmitters was about to

emerge. Two new 5 kilowatt Type CTH7 transmitters, built for the commercial market by Australian manufacturers, A.W.A., were purchased for Wilkes and Mawson. The march away from WW2 surplus equipment, efficient and effective as it was, began to gather momentum. Once installed

in new remote transmitter huts, their 10 pre-set frequencies could be changed in 30 seconds or less by simply dialling a single digit number.

By operating another switch, transmitting antennas could be electronically selected within seconds, favouring the direction of the station with which we were communicating. These powerful transmitters operated on CW, RTT and AM, and could be switched between modes in seconds. However, they were not equipped with SSB, which was rapidly overtaking the old AM voice system at the stations.

They were heavy users of electricity. In winter, when overall station power requirements were high, it was often necessary to run two diesel generators in tandem to help feed the 'monsters' as they were generally called.

In 1962, a UK made 1.5 kilowatt Redifon G423A transmitter became Macquarie Island's main transmitter. This unit was manually tuned and was installed in a small alcove just outside the main radio operations room. It operated on CW, AM, and SSB. It was close enough for technicians and operators to readily access it, change frequencies and re-tune as necessary. All traffic still flowed by Morse to Sydney and Awarua (NZ). Voice schedules with Melbourne were changed to the more efficient SSB mode. The old RAAF AT20s were now to play a supporting and emergency role.

Russian High Speeds

Radio Officer Dave Keyser recalls that Mawson in 1961, with four radio officers, was a far busier station than Macquarie Island. Four operators at a time may have seemed excessive, but fieldwork required the inclusion of a radio operator. At that time Mawson was a collection station, and totally Morse.

Dave also recalls the high Morse speeds of the Russians, particularly when broadcasting their five-figure synopses using automatic Morse equipment at 55 words per minute, sometimes faster. Dave's best effort was copying figures at 55 wpm, a very high speed with which some operators can relate.

In 1962, a new rhombic transmitting antenna was erected at Mawson to maximise signals to Wilkes. With this high performance antenna and the new CTH7 transmitter, permanent RTT schedules commenced with Wilkes and Morse code contacts were discontinued on the circuit. Wilkes was now Mawson's main point of contact between the continent and Australia. All Mawson traffic was transmitted several times each day in this way. Messages were received at Wilkes on punched tape, and retransmitted to Sydney using the same tape.

Similarly, Wilkes received and retransmitted traffic received from Sydney on tape to Mawson by RTT, without having to manually re-punch or type every message. Mawson retained two daily Morse schedules with Perth Radio as a back-up for weather or other urgent messages if necessary. Perth was an excellent back-up circuit and was used for years to come.

Morse Tape Skills

Exchanges of weather traffic between Mawson and South Africa by CW continued during 1962 using the CTH7 and prepared Morse tapes running through an automatic Morse transmitter. After operators tuned each other in, they let their tapes run and copied the other's traffic. It became hectic if interference was experienced. Tapes had to be stopped, re-inserted at the correct point and re-run. This was a skilful exercise and required

much practice. RTT tests were also made from time to time with the same distant terminal, located at Jan Smuts Airport, Johannesburg. The South Africans, in turn, commenced RTT test transmissions during the year to Mawson.

At Wilkes in 1962 communications were working well. With RTT fully operational with Mawson, several Morse circuits remained-McMurdo Sound, Mirny, Dumont d'Urville, Davis and Macquarie Island.

Four Months Field Trip

One celebrated Australian Antarctic field trip that year was the Wilkes-Vostok traverse using completely mechanised transport. The journey lasted almost four months with the party arriving back at the station on 14th January 1963. An unusual aspect of the trip was the absence of a qualified radio operator, due in part to the composition of the party and other logistical problems.

Previous experience indicated that voice contact was often unreliable once a party commenced to ascend the blue ice plateau behind the station, but the Officer in Charge, Bob Thompson, who could manage slow Morse at perhaps five words or so per minute, was prepared to give it a go.

During the trip, the station radio group made extra efforts to monitor the progress of, and maintain contact with, the field party using a changing pattern of transmitters, receivers and antennas, combined with extra vigilance. It appears that propagation was only fair at best and



John Mckenzie and Graham Currie repairing radio masts, Wilkes 1963.

Bob Thompson sometimes had to revert from voice to slow Morse.

Because of the need to keep the tractor train moving in very low temperatures, and for other reasons, schedules were sometimes by-passed by the field party. On one occasion, the radio group was much relieved to have confirmed, after several attempts at sending slow Morse to the field party, that precise timing details of a planned drop of fuel and supplies for them by an American Globemaster aircraft had been accurately received.

It was a creditable and lengthy

example of perseverance which also highlighted the problems that can be encountered when using voice, particularly the old AM system, and the fact that Morse can get through on most occasions when other means fail.

The End of Morse Telegraphy in Australia

The conclusion of the 1957 PMG telegraphist-in-training courses, in which Morse code was still being taught to a small number of Sydney and Melbourne trainees, saw the last of this unique training within the organisation. Future courses concentrated on machine telegraphy (Teletypes and teleprinters) although the designation 'telegraphist' managed to survive until the mid-1980s.

By mid-1963, sounder-system Morse telegraphy was phased out of the Australian PMG public telegraph network, having been completely overtaken by Teletype/teleprinter machine systems. A few small radio systems using CW lasted a little longer. Brisbane to Thursday Island closed down in June 1964, and in Western Australia the last radio circuits were closed after the final messages were sent from Roebourne to Onslow and Wittenoom Gorge in November 1968.

Antarctic Morse Continued

In contrast, Morse in Antarctica, although declining on smaller circuits, was still very much alive to the satisfaction of PMG telegraphists seconded to ANARE. The Australian Armed Forces continued to train radio telegraphists for some years to come, which provided a pool of experienced men and women

attracted to Antarctic radio communications work.

As in previous years, Morse was used between Mawson and Davis, Kerguelen, Amsterdam and Marion Islands, SANAE, Perth, and very occasionally, Macquarie Island. Heard Island was also worked when it was reactivated by a summer party undertaking scientific studies - with radio officer Nils Lied using his beloved 'pekkinklakker' side-swiper, previously mentioned. CW was also still the main means of contact with Australian and foreign ships and aircraft.

One unusual circuit was the Mirny Morse broadcast. Twice daily, morning and evening, Mirny station broadcast an all-stations call for about five minutes so that operators could tune in their receivers. This was followed by a lengthy series of Russian collective weather observations in five-figure weather code.

The Mirny Morse tape was run through equipment similar to ours, at about 30 words per minute. During times of good propagation some Mirny operators 'played' occasionally with the speed dial, moving it up and down in quick succession during the broadcast. This kept receiving operators on their toes, as speeds could alternate in split seconds between ten and forty words per minute. The broadcast was instituted not long after Mirny was established and continued for years to come.

Hours of Duty

At Mawson, with a four operators, radio schedules (Morse and RTT) covered seven days a week for about 20 hours each day, commencing at 0600 hours

MM75 - May/June 2001

local time. One man was rostered for each of the daily shifts. The fourth had a day off, or undertook other chores around the station, such as night-watchman, slushy (cook's assistant), painting, helping the supervising technician, or operating equipment on field trips. At times a fourth person was needed to work Russian aircraft, our ships, and other non-routine circuits.

The last operator finishing duty, at about 1 a.m., ensured that RTT traffic was taped up ready for the early morning operator to send, completed radio logs, left information notes, pre-selected antennas, and set up the transmitters and receivers on appropriate frequencies ready for the first schedule four or five hours later. Similar routines occurred at all ANARE stations.

New Hut for Radio VLV

During changeover at Mawson in 1963, a new VLV prefabricated radio operations hut was erected. It was a large building, much more spacious than the original 1954 radio hut. One half was designed to house Morse and voice operations, log book and report writing, and a 'public' counter to accept messages. One quarter was designed for RTT operations, with the remaining quarter equipped as a technical workshop and technician's office.

To some radio staff members, the new hut was a little unsettling in very high winds. Its movement resembled aircraft turbulence when high winds and blizzards screamed under the raised flooring and bearers. The guy wires seemed to fight to hold the building from



Radio VLV, Mawson radio hut, constructed 1963.

MM75 – May/June 2001



Radio VLV. Operating consoles, 1963.

lift-off. In similar blows, the cosy old pioneer hut appeared to hug the ground more tightly and engendered a sense of security.

Nevertheless, the new hut was a welcome addition and allowed the work to be conducted in a more structured way with plenty of room to move. Visible several miles out to sea from the station, the large VLV sign on the front of the building, known to hundreds of expeditioners over three decades, was made by radio officer Tony Warriner and carpenter Jock Davidson. Incidentally, the little pioneer radio hut received heritage status in 1997 along with several other original Mawson buildings of the early 1950s.

In this new environment, RTT was increasingly used, but there were times when operators had to revert to Morse when RTT signals were simply too weak to print. However, this new technology gradually contributed to a lessening need

for every operator at the larger stations to possess Morse qualifications.

Communications with Russian Aircraft

In early 1963, a group of Russian fliers visited Mawson. As in the past, Mawson (and Davis) continued to be very much a part of the Russian aeradio 'team', together with Mirny, Molodezhnaya and their aircraft, working on a common Russian air-to-ground frequency of 6244 kHz. The AT20 transmitter was activated many times during the year on this frequency with never a loss of contact. When working Russian aircraft, its master oscillator was always used as the working crystal was not held.

In bad weather, Mawson hosted several 'sleep over' parties of Russian fliers. If stays were imminent, their operators used the station's radio equipment to call Mirny and/or Molodezhnaya to brief them, calling again

MM75 - May/June 2001

prior to departure. CW was used but occasionally they tried voice each way.

The Q-code was extremely helpful for use between land stations, ships, and aircraft. for example, QAL RUZU? When do you land at



Russian aircraft radio operator Valentin with the author at Mawson 1963. Li-2 aircraft in background.

Molodezhnaya? Response, QAL RUZU 1230Z I land at Molodezhnaya at 1230 hours GMT, helping to overcome many language difficulties. Russian flying demanded a good deal of time, effort and patience which was always accepted by our people in a happy and co-operative manner.

On several occasions, approaching Russian aircraft flew very low, not too far above the radio aerial masts, and passed once or twice over the station before landing at Gwamm airfield, tilting their wings in greeting. Very occasionally three, or even four, aircraft flew together, using two-letter call signs such as RA, RB, RC, and RR. Although Mawson usually sent weather observations to one designated aircraft in a group, sometimes the other operators also acknowledged receipt or signalled a brief greeting. At the end of their flights, a short 'thank you' was always sent to the stations.

Despite the so-called 'cold war',

relations between our expeditions were very friendly. On a few occasions personal gifts were exchanged between counterparts, and Russian cigarettes and vodka were sometimes forthcoming. One Russian flight operator, a regular on the run between Mirny and Molodezhnaya, was Valentin (with a difficult surname) whom the operators got to know in the air, and by several visits to the station. Another visitor this year was big Oleg Brok, a Mirny station operator who later served at Molodezhnaya. It was enjoyable working these excellent Morse operators.

(Extracted/summarised from 'Fifty Years of Australian Radio Communications in the Antarctic, 1947-1997', a series of articles written by Allan Moore to celebrate the Jubilee Year of ANARE (the Australian National Antarctic Research Expeditions) for "Aurora", Club Journal of ANARE.)

To be continued

MM

USTTENDAYS before the accession of Queen Victoria, the Great Seal was applied to Patent no.7390 of 1837. Number 7390 "Improvements in Giving signals and Sounding Alarums in distant Places by means of Electric Currents transmitted through Metallic Circuits" was the brain-child of William Fothergill Cooke and Charles Wheatstone.

It consisted of five vertical magnetic needles fixed onto a diamond-shaped dial, which was marked with a grid of twenty letters (the omitted letters being C,J,Q,U,X and Z). The letters were indicated by the convergence of two of the needles when an electric current was applied.

In January 1836,
Cooke, an anatomical
wax modeller, had
witnessed a
demonstration in
Heidelberg of a single
line telegraph. He
immediately saw its
potential and by March
had constructed his first
telegraph. Professor
Charles Wheatstone's

experiments on the transmission of sound in rods -coupled with his knowledge of electricity -led to his interest in the telegraph and by the time the two men met in January 1837, he had already constructed 'two or three' telegraphs and had four miles of wire laid out for experimental purposes.

The Talking Machine and the Railways

Part 1 - The Electric Telegraph

by Peter Brankin

The railways were in their infancy. The first public railway, the Liverpool & Manchester Railway, had opened in 1830 and was experiencing difficulties at the Liverpool terminus in Lime Street. It was quite common for trains to be cable hauled

An Outline of the Part Played by

the Railways in Britain in the

Development of Communications.

First published in 'Transmitting' -

The Newsletter of the Museum of

Communication Foundation.

Bo'ness, Scotland.

in certain sections, often because of the gradients. At Lime Street, the train ran downhill, through a tunnel and into the station, and was winched back up by cable attached to a winding engine. O b v i o u s l y, c o m m u n i c a tion

between train and winding engine was vital.

Cooke saw an opportunity, met with the directors of the L&MR and in January 1837, demonstrated his telegraph. Although they were impressed, Cooke's system was not adopted and he returned to his experiments.

MM75 - May/June 2001

33

Worried about the possible deterioration of signals over a distance, he contacted Wheatstone and with the impending opening of the London & Birmingham Railway, ideas were pooled and Patent no.7390 became a reality.

The final section of the L&BR (at Euston) was cable hauled, with the winding engine sited at the head of the longest incline in Camden Town, a mile and a half from the terminus.

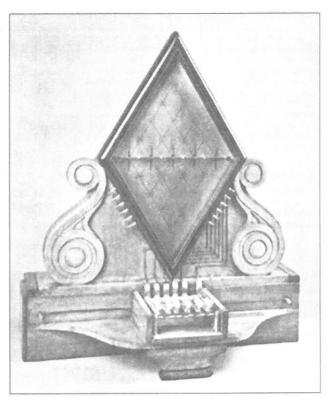
In July 1837, Cooke and Wheatstone demonstrated first a 4-needle and then a 5-needle telegraph, with the wires encased in a wooden channel. The system, though impressive, was not adopted-possibly because

of installation costs, which were estimated at between £400 -£500 per mile.

Success eventually came in June 1838, with the opening of the Great Western Railway. Cooke installed a 5-needle telegraph, using 6 wires running in iron conduit, from Paddington to West Dray ton for a cost of £2,817. 10s.

The system was replaced in 1843 by 2-needle instruments and extended to Slough. Local messages were transmitted -including the birth of a son (Prince Albert) to Queen Victoria at nearby Windsor in August 1844.

The 2-needle instrument required



Replica of the Cooke and Wheatstone 5-Needle Telegraph

a specially trained operator: the simple lettering on the dial had been replaced by groups of coded symbols, which were indicated by various movements of the needles.

In 1840, a single needle telegraph was installed on the London & Blackwall Railway (an entirely cable-hauled line in north-east London), where the telegraph was used to pass on simple 'Start/Stop' instructions to the winding engine operator.

This was the first application of the electric telegraph to control the movement of trains. Other installations soon followed. Later in 1840, telegraph was installed to control the passage of trains through the North Midland Railway's Clay Cross Tunnel. The system was refined the following year to show 'line clear' or 'blocked'.


In his 1842 publication entitled 'Telegraphic Railways', Cooke advocated the use of telegraph to control the movement of trains by intervals of space, rather than time as was then the practice.

The method was simple. The track was divided into sections or 'blocks'; if his block were clear, the signalman indicated that he could receive a train. The block system was adopted by single line railways - on the Norwich & Yarmouth in 1844 and the Norwich & Brandon in 1845. The London & Birmingham's

single line branch from Blisworth to Peterborough also incorporated the block system in the same year.

In 1845, the partnership between Cooke and Wheatstone was dissolved after a long, shimmering row. Wheatstone's rights were purchased for £30,000 and assigned to the newly formed Electric Telegraph Company which Cooke, financier J.L.Ricardo and railway engineer G.P.Bidder had established to develop and install electric telegraph.

In 1846, the South Eastern and the London & South Western Railways were both equipped throughout with the electric



telegraph (separate wires being provided on the latter for use by the Admiralty between London and Portsmouth). Telegraph was also installed on the London & Birmingham and the Midland Railways in the same year.

Up to this point, the electric telegraph had been used principally to pass messages and in this respect, was a great advancement in communications. However, its other major role of enabling the safe control of trains (as advocated in 'Telegraphic Railways' was, with only a few exceptions, not being developed. ... To be continued MM

MM75 - May/June 2001

35

Joseph Junker and His Keys

by Thomas Roth, DL1CQ

The "Junker MT" Morse Key is a fine precision instrument, designed and manufactured by German Navy WWI radio operator and engineer, Joseph Junker. Junker passed away before the end of WWII, early in 1945 and his grave lies in Bad Honnef where the company is still located. He and his wife didn't have



PRAZISIONS - MORSETASTE D. B. G. M.

mit Grundplaite aus kunthibit. [Ausführung für Kniebügelhalter]

Type M. T. 1

Feineinstellung von Tashfruck
und Hubbahie
delmetalikontakte
funkontstört

Abmessung: 178 x 80 x 60 mm
Gewicht:
Zubahar: Aniebügelhalter
A

any children, so ownership of the company fell to his wife and the company was run by the Procurist (Deputy Managing Director) until the end of the war.

The Junker Key, type D.B.G.M. is about 1 Kilogram in weight and available in green or grey. The D.B.G.M. type is postwar manufacture. Pre-1945

MM75 - May/June 2001

models will have D.R.P. stamped on the side. These have become quite rare. The platform extends forward of the knob for stability. A filter network is located inside the base.

The Junker company also made a


limited run of bug keys which were basically copies of the Vibroplex "Lightning Bug". They are quite rare and expensive. I myself have never seen one.

The photos are of Joseph Junker in the late 1930s, a 1960s leaflet for the D.B.G.M. MT model with leg clip, a 1960s leaflet for the Junker Bug key (see back cover -Ed) and a 1970s leaflet for the D.G.B.M. MT version with swivel cover.

The company still exists, but I don't know whether or not they still make the key. Many of them can be found on the surplus market. They were used by the police and German Army and all of

us DL hams took our code exam with it. I have still got mine stashed away somewhere...

> Thomas Roth, DL1CQ Hannover, Germany th.roth@knuut.de




(A picture of the advertising leaflet for the Junker 'bug' key is on the back cover. For other information on Junker keys visit Clive Redfern's website at http://home.earthlink.net/~g4czr/ - Ed)

Please mention Morsum Magnificat when responding to advertisements

Showcase-Info Please!

Readers are invited to contribute any additional informationand stories, no matter how minor, to the Editor, Morsum Magnificat. There have been thousands of designs of keys & telegraphy instuments.

Information will be lost unless it is compiled in one place and shared with other readers.




Redifon marine key with send/receive switch. Note the similarity to the Marconi 365




Redifon marine key with send/receive switch. Note the similarity to the Marconi 365

MM75 - May/June 2001

38



Horace G. Martin "Rotoplex" bug key.



From the collection of Henri Heraud, all the components of this key made of "German Silver". Information requested.

MM75 – May/June 2001

MM Bookshe

Specialist Books on Telegraphy by Mail Order

ALL WORLD ORDERS ARE SHIPPED BY AIR MAIL UNLESS OTHERWISE STATED



The Victorian Internet by Tom Standage (MM63)

The history of the electric telegraph in the nineteenth century, from its beginnings, and the social impact of instant communication on the Victorian world. This book is about a technology that made the world a much smaller place. Enriched with examples and anecdotes of telegraph applications. Soft back, 216 pages. £8.30 UK £9.30 World



Classics of Communication (English Edition) by Fons Vanden Berghen

A book of exceptional quality produced originally to accompany a Brussels Exhibition sponsored by a Brussels bank. Illustrated with 240 high quality photographs, 140 in colour, including many rare telegraph instruments. The text includes the history and technology of electricity through to wireless and early television, but a large section of the book is devoted to telegraphy. Without sponsorship, a book of this size and quality could not have been economically possible for such a limited readership - 107 pages, 24.5cms x 29.5cms (9.7in x £16.95 UK - £18.25 EU - £21.00 World (US \$36)*



Telegraph Collectors Reference CD-2000 by Tom Perera

(Also works on the Apple Mac)

An absolute mine of information for collectors compiled from variety of sources including important web pages (See MM70, p11 for details). Users need a PC running Explorer or Netscape web browsers to access the CD. The great advantage of using the CD is that the browser software is used off-line, which means that no phone connection is needed. As a result access is much faster and the CD includes the whole of 'Perera's Telegraph Collectors Guide' and his cyber-museum but with high resolution pictures, many in colour. A draft of the cumulative index of MM is included. £9.00 UK - £9.20 EU - £9.70 World


Perera's Telegraph Collector's Guide by Tom Perera	£7.60	£8.10	£8.90
An essential pocket-size reference guide for collector and histor The Story of the Key by Louise Ramsey Moreau	ian £4.25	£4.50	£5.00
The Best of MM Vol. 1. 77 photos/Illustrations, 60 pages. Wake of the Wirelessman by B. J. Clemons	£14.20	£14.70	£17.00
A true story of an early maritime wireless operator "Q41" and Beyond by Shirley Lawson	£6.20	£7.20	£7.90
The story of a Wren (Womens Royal Naval Service) telegraphis	CONTINUED	ON NEX	T PAGE
10	MM75 - M	au/Iun	ie 2001

E мм15 – May/June 2001

EU WORLD

40

	UK	EU	WORLD
Railroad Telegrapher's Handbook by Tom French Old-time telegraphy on the American railroads	28.00	£8.30	£9.00
Bunnell's Last Catalogue with notes by Tom French Illustrates and describes the company's many telegraph instruments	£5.50	£5.70	£6.00
History, Theory & Practice of the Electric Telegraph (facsimile reprint of 1866 edition) by George B. Prescott	£13.95	£14.95	£17.50
Watchers of the Waves by Brian Faulkner A history of maritime coast stations in Britain	£15.00	£15.5	0 £17.10
Keys, Keys by Dave Ingram A visual celebration of the Morse key	£8.50	£8.90	29.80
Marconi's Battle for Radio (children's book) by Birch & Corfield Illustrated story book. A present for the grandchildren	£5.85	£6.00	£6.80
Radiotelegraph & Radiotelephone codes - Prowords & Abbreviations by John Alcorn	£12.85	£13.70	£15.50
A History of the GPO Mark 1, 2 and 3	112.00	210.70	213.30
Morse Telegraph Keys by Dennis Goacher(MM65)	£6.00	£6.50	£7.20
The Phillips Code - a facsimile reprint by Ken Miller(MM61) Telegraph codes for press reports	£10.00	£10.20	£10.50



Marconi's Atlantic Leap by Gordon Bussey

Published by Marconi Communications, this is a hardback high quality book of 96 pages and describes the endeavours of the 27 year old Marconi to prove that trans-Atlantic wireless transmission was possible against the views of many distinguished scientists.

The book has been published to mark the centennial year of the landmark achievement between Poldhu, Cornwall and Signal Hill, Newfoundland on 12th December 1901. Illustrated with 71 archive photographs, documents and maps from both sides of the Atlantic, the book is published at £6.99 and is available from the MM Bookshelf at a special price. A copy of the 1999 Marconi Centenaries booklet will be sent free with orders.

£7.00 UK - £7.50 EU - £9.50 World EU and World orders - Priority/Air Mail Prices include postage and packing

* Prices in US dollars may vary slightly withcurrency exchange rates and commission charges

Credit card orders welcome by phone: +44 (0) 1630 638306 or Fax on +44 (0) 1630 638051

Please make cheques payable to 'Morsum Magnificat'



SEND YOUR ORDER TO:



Morsum Magnificat, The Poplars, Wistanswick, Market Drayton, Shropshire TF9 2BA, England Payment welcome by Mastercard or Visa (quote your card number and expiry date) or by cheque/bank draft drawn on a London bank

The CW Centre UK Price List

R	A Kent Keys and accessories		Swedish Pump Key
	Hand key, kit	£47.80	Pettersson DK1000 £89.95
	Hand key, assembled	62.50	
	KTI Professional key	72.50	Logikey keyers
	Twin paddle, kit	62.50	Logikey K3 keyer £129.95
	Twin paddle, assembled	76.50	Superkeyer 3, kit 59.95
	Single paddle, kit	53.50	Samson keyers
	Single paddle, assembled	65.50	ETM9C X3, with paddles £139.95
	The Dual Key	99.90	ETM9COG X3, no paddles 109.95
	Morse trainer	49.95	ETM SQ Twin paddles 39.95
	Practice oscillator	19.50	,
	Practice oscillator kit	7.95	Schurr keys and paddles
	EK4 keyer	47.50	· "Profi" twin paddle £129.95
	EK4/ M memory keyer	73.50	· "Portable" twin paddle 119.95
	EK4 memory upgrade kit	29.50	Twin mechanism, no base 74.95
	Touch twin keyer kit	27.90	ditto for ETM keyers 79.95
	Electronic keyer kit	15.00	Hand key, mahogany base 139.95
			DK1WE
Be	encher keys and paddles		 "Minky" miniature pump £79.95
	BY1 Twin, black base	£79.95	· "Twinky" miniature twin 94.95
٠	BY2 Twin, chrome base	89.95	931 256 2 HAZE - UT SC 2000 (600 259 HAZ SMOOT HAZA S
	ST1 Single, black base	79.95	MFJ
	ST2 Single, chrome base	94.95	· MFJ418 Morse trainer £58.95
	RJ I Pump, black base	69.95	Soft case for 418 8.50
	RJ2 Pump, chrome base	74.95	
	Cmarag stool	rod Day	noire undertaken

Spares stocked, Repairs undertaken.

Please 'phone for details

Postage & Packing extra. Payment welcome in cash, cheque (UK \pounds), Visa or Mastercard





The QRP Component Company

PO Box 88 Haslemere GU27 2RF, England

Tel: +44 (0)1428 661501 Fax: +44 (0)1428 661794

e-mail: g3tux@g3tux.com

web site: www.g3tux.com

Your Letters

Readers' letters on any Morse subject are always welcome, but may be edited when space is limited. When more than one subject is covered, letters may be divided into single subjects in order to bring comments on various matters together for easy reference. Please note that the views in readers letters are not necessarily those of MM

Info Please MM69

The key at the bottom of page 34 appears to be the same as the one I queried at the top page 25 in MM51.

My query led to several replies in MM52 with a photo from Tom Arris showing the original packing, and a letter from Albert Heyes identifying it as being sold by Gamages. There was no mention of a manufacturer.

I have since found two more keys of a similar design but having solid bases and slightly superior brass-work and knobs. One has a round-shouldered contact bridge and the other a square-shouldered bridge.

The latter key has a novel tension


control consisting of a screw with a disc at the bottom, which lifts or lowers the pin holding the spring (see photo). This seems rather an elaborate gadget for a cheap key – still no markings or manufacturer though.

> Jack Barker Surbiton, England

Eddystone Bug MM74 P.45

I have owned an Eddystone Bug key for years, a present from G3JCZ and had never thought about it having a serial number.

I turned mine upside down and found "Model S689" and "Ro No 853967" cast in the base-plate but no



MM75 - May/June 2001

serial number. Then I noticed a number stamped into the strap connecting the dot and dash contacts. The number/letter combination is EZ0660. Perhaps the strap has been turned over on the key owned by the enquirer.

I found the first advert for this key in the magazine 'Practical Wireless', April 1948 p169 at £3-17s-6d but no model number. This was quoted in the May 1948 advert.

I use my Eddystone Bug on most days and being left handed, find it much easier to use than a Vibroplex.

> M. Watson, G3JME York, UK

(Owners of Eddystone Bugs with no serial number - Its worth checking that the strap hasn't been put on upside down. It could also have been dismantled at some time and put back incorrectly. – Ed)

Eddystone Bug Key

Thank you for placing my request for

help in MM74. I received several replies mostly confirming that Chas H. Young sprayed the cases grey and not with a crackle finish. They were assembled with components obtained from Eddystone to produce complete bug keys which he sold from his shop. These probably had no serial number on the strip below the chassis.

It is also thought that the name Eddystone appeared on some of the strips below chassis and the Eddystone name on some cases was missing. I hope to hear from more readers perhaps someone can help with the missing bits on my key.

Andrew Humphriss Leamington Spa, UK

Survival Heliograph

My son discovered the following advertisement for Survival Heliographs in "Shotgun News". They were issued to WWII RAF aircrew for rescue signalling purposes.

The advertisement is by a company called International Military Antiques, P.O. Box 256, Millington, NJ – 07946, USA. Phone +1 908 903 1200.


They have a web site at www.ima-usa.com

They may still be available but it would be best to check first.

John Elwood, WW7P Phoenix, Arizona

BRITISH WWII PILOT'S HELIOGRAPH SURVIVAL SET

Found in a British Coast Guard Station on the south coast, these are the Original Heliograph Survival Sets issued to all WWII Air Crews for attracting the attention of rescue aircraft. Each set consists of Steel 2" square mirror with a hole in the center, a sighting post with aperture all attached by string to their original small canwas carry bag. Full use instructions printed on the rear of mirror. Bags water stained, sighting post some rust, mirrors excellent, Just what you need when the search parties are looking for you. Extremely rare original WWII British Pilot's Heliograph Survival Set. \$29.95 (BA1006)



Marconi 365 and Other Keys – MM74

Following Wyn Davies' interesting article on Marconi 365 keys, I thought that readers may be interested in a document in my possession which lists the range of Marconi keys and the equipment with which they were used. I have had it a very long time and can't recall where it came from. In my opinion it's a page out of a stock list, an old catalogue or something similar.

The table has been modified by

hand and I do not have an explanation for these changes, nor the meaning of some of the references, e.g. "A/C No."

Can any reader provide additional information?

Guido Roels, ON6RL Hamme, Belgium

(The list has been retyped for publication. Deleted original entries are included but shown as cancelled. The word following a cancelled entry is written by hand on the original. A/C Nos. marked ** have been changed by hand but the original text underneath is unreadable. — Ed)

K.2011
K.2013
K.2011
K.2013
9 C.2150
?

TYPE	DESCRIPTION	USED WITH	DWG No.	A/C No.
316B	KEY, TRANSMITTING MORSE as type 316A, with insulated handle for mains voltage.	For lamp signalling	N/D.4709	KEY.19**
365	MORSE KEY single main contact and two back contacts. Specification Z/MB.1113	360, 376, MC.6, MC.13, MC13A, 527/8, 309, 356, 369	D.12840	KEY.20**
365A	KEY, TRANSMITTING MORSE standard key designed as a cheaper edition of type 365 key. Single main contact and two back contacts. Includes one spare set of contacts.	550B, 386, 386A, 387/8/9, 533, 719, 558, 398/9, 381	N/D.1195	KEY. 3A 21
365B	KEY, TRANSMITTING MORSE similar design to type 365A. Single change-over contacts. Includes filter circuits for key click suppression. Includes spare set of contacts. Supersedes type 971.	"Oceanspan", "Trader", etc.	W.27588 Edn. "A"	KEY. 3B 22
365C	KEY, TRANSMITTING similar to type 365B but with back contact not connected. Includes circuit for click suppression.	"Albatross"	W.27588 Edn. "B"	KEY.3C
365D	KEY, TRANSMITTING MORSE single change over with filter circuit. Includes spare contacts.	1232	W.27588 Edn. D	KEY. 3D 23
365EZ	KEY, TRANSMITTING	G.P.	N/S.11313	KEY.27

The Radio Officers Association

Membership is open primarily to former MN radio officers but is also open to anyone who has had an association with maritime communications or is interested in the subject. Members receive the quarterly newsletter QSO and its associated amateur component QRZ. There is an annual reunion and AGM. 2001 sees the meeting taking place in Bristol. For further details and information please contact the Membership Secretary - John Russell, 21 Landcross Drive, Northampton, NN3 3LR.

Letters - continued

International Telegraph Conventions.

I am seeking more info to assist researching early procedures taken into radio usage. Can anyone help me with information on the following:

Regulations to the International Telegraphic Convention, St Petersburg, 1875. I have the Protocols, (the political bits) but the procedures are in the Regulations. These were taken into Wireless Telegraphy in 1903 at Berlin. and in1912(USA).

Regulations to the International Radio Telegraphic Conference, Berlin, 1903. Again the procedures are in the Regulations. The specific procedures and prosigns etc are listed in the Regulations which are at the end of the Conference resolutions etc.

I have the resolutions and protocols etc but the sources I've found haven't bothered to include the Regulations.

I'm sure the archives of St Petersburg, Berlin, London, Paris or Washington and many other locations will have them. It's simply a matter of finding them.

Please contact John W.Alcorn, VK2JWA, 33 Spring St., LISMORE, NSW. 2480, Australia. Phone: +61 02-66215217, Email: jalcorn@nor.com.au

MM75 - May/June 2001

ReadersAds

Readers advertisements are free to MM subscribers. The number of insertions should be specified, otherwise it will be assumed that it is required in the next issue only. Non-subscribers are welcome to advertise in the Classified Ads section. Please contact MM for styles available and rates.

New - Ads can include one photo free of charge

FOR SALE

COMPLETE SET OF MM, numbers 1 to 74 in mint condition - £150, buyer collects. Jim Harrison, 43 Churchfield Court, Walton, Peterborough, Cambridgeshire PE4 6GB, England

HUGE 11 YEAR Telegraph Surplus to be whittled away. Wireless, landline. code books, & other books/paper, learning machines, U.S., foreign, military, parts, etc. - Specific enquiries invited - can send e-mail, pics etc.. Dr. Joe Jacobs, 5 Yorktown Place, Northport NY 11768, U.S.A. Fone: +1-631-261-1576. Fax: +1-631-754-4616.

TITANTIC-TYPE KEY - replica of the Marconi manipulator key with side lever isolation switch. See MM74 Showcase for photo. For more information contact Greg Ulsamer, DL1BFE, Logumer Str. 66, D-26723 Emden, Germany.
Tel: +49-4921-61460, Fax: +49-4927-

Tel: +49-4921-61460, Fax: +49-4927-187799. E-mail dl1bfe@emsnet.de

THE MM Q & Z CODEBOOK, a comprehensive 82-page list of the Q-codes and Z-codes, including a one-page list of the original Q-codes of 1912. Available from Dick Kraayveld PA3ALM, Merellaan 209, 3145 EH Maassluis, Holland. Price £5 UK, or US\$10.00 outside UK, including postage in both cases. Payment accepted in cash only.

ReadersAds

EXCHANGE & WANTED

VIBROPLEX Double Paddle Key wanted. Please phone Keith on 07946 663109.

WANTED TO BUY: Old large commercial Morse key such as H. White 1918, or GPO double-current type keys, with or without the metal/metal-glass cover. Would consider exchanging my old Air Ministry Morse Key Type B1, Ref: 10F/7839 in as new condition. Letters to: D. Johnson W5FZ, 15514 Ensenada Drive, Houston, TX 77083-5008, Texas, USA. Or Email: fullerphone@yahoo.com

I AM A KEY COLLECTOR with over 300 different keys from 20 countries and have 50 keys available for swapping. Write to Henri Heraud, F6AUO, 9 Avenue de Bellevue, 91130 RIS ORANGIS, FRANCE.


WANTED: TELEGRAPHY ITEMS

(esp. land-line). I am looking for somewhat special telegraphy apparatus: Single and Double Needle, Wheatstone etc. Buy or swap. I can swap for early electricity (e.g. tubes from Crookes, Röntgen and Geissler; Ruhmkorff; Wimshurst;...), very old radiovalves, some telephony and of course telegraphy. Who else collects telegraphy?? All letters answered. Fons Vanden Berghen; Lenniksesteenweg 462/22; B-1500 Halle, Belgium.

Tel. +32.2.356 05 56 (home: after 8 pm my local time) or office: +32.16.38 27 21 or e-mail: fovabe@telindus.be

WANTED TO BUY: Telegraphic Code Books, as used to reduce the costs of telegrams by replacing common phrases with codewords. Would be interested in both originals of photocopies. I am a hobbyist in Cryptography and am facinated in different ways data is and has been represented for different purposes (e.g. speed, economy, confidentiality etc.) Also interested in related items. Letters to Mark Darling, 132 Knowlands, Highworth, SN6 7NE, Kingdom e-mail: United or darling@patrol.i-way.co.uk

WANTED: Early paddles such as the Nikey, Autronic, Ham-key HK1 & HK2. Ray Bullock, 40 Little Harlescott Lane, Shrewsbury SY1 3PY, England. Tel: +44 (0) 1743 245896.




MM75 - May/June 2001

JUNKER

HALBAUTOMATISCHE MORSETASTE

mit Grundplatte aus gezogenem Stahl. System "BUG"



Edelmetallkontakte

Abmessung: 215 x 85 x 80
Gewicht: 1.520 kg
Zubehör: Anschlußkabel mit
Stacker in jeder gewünschten Ausführung

JOSEPH JUNKER

ELEKTRO-APPARATEBAU GMBH. - BAD HONNEF A. RHEIN - FERNRUF 2201

A 1950s advertisement for the Junker semi-automatic bug key - see article on page 36.

90 L

THELESS TELEORAPHY.

D List of Marconi Telegraph Shore Stations in Great Britain.

with Atlantic Liners carrying Marcons Telegraphs.

P List of Liners carrying Marconi Telegraphs.

The following Ships and Shore Stations are fitted with the Marconi System:-

Allan Line. SS. Bavarian, SS. Tunisian, SS. Victorian, SS. Virginian.

American Line.—SS. New York, SS. St. Paul, SS. Philadelphia, SS. St. Louis.

Anchor Line.—SS. Caledonia, SS. Columbia.

Atlantic Transport Line.—SS. Minnelatia, SS. Minnapolis, SS. Minnetonka.

Atlantic Transport Line.—SS. Minnelatia, SS. Minneapolis, SS. Minnetonka.

Atlantic Transport Line.—SS. Princesse Clementine, SS. Frances, SS. Princesse Henriette, SS. Princesse Belgian Mail Packets.—SS. Princesse Clementine, SS. Francesse SS. Ville de Douvres.

Josephine, SS. Leopold II., SS. Marie Henriette, SS. Princesse SS. Ville de Douvres.

Cie Transattantique.—SS. La Savole, SS. La Lorraine, SS. La Touraine, SS. La Bretagne, SS. La Gascogne.

Cunard Line.—SS. Lacama, SS. Caronia, SS. Umbra, SS. Enrica, SS. Saxonia, SS. Ivernia, SS. Carpathia, SS. Pinneonia, SS. Sizvonia, SS. Caronia, and SS. Carmania (bulking).

Nordeleutscher Lloyd.—SS. Kaiser Wilhelm II., SS. Kooprinz Wilhelm, SS. Kaiser Wilhelm der Grosse,

Hamburg-American Line.—SS. Deutschland, SS. Blitcher, SS. Moltke.

Red Star Line.—SS. Zeeland, SS. Vaderland, SS. Finland, SS. Knoonland.

White Star Line.—SS. Oceanic, SS. Baltic, SS. Cedic, SS. Cedic, SS. Teutonic, SS. Majestic.

Navigazione Generale Italiana.—SS. Sundegna, SS. Lombardia, SS. Liguria, SS. Siellia, SS. Umbria

Holland-American Line.—SS. Potsdam, SS. Ryndam, SS. Noordam, SS. Rotterdam, SS. Statenden. La Veloco Line.—SS. Citta di Napoli, SS. Sud America.